

Special Committee on Economic Recovery

Eric Stafford

Vice President of Government Affairs

Kansas Chamber of Commerce

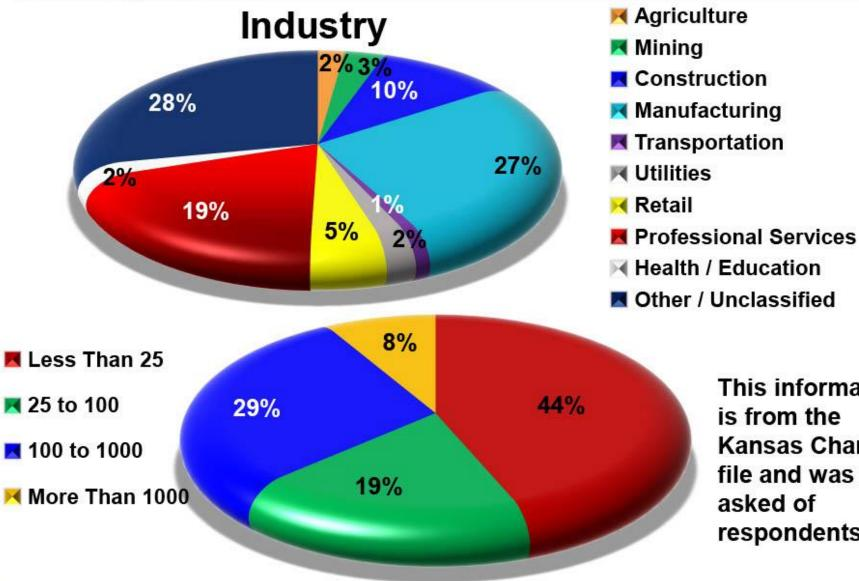
August 13, 2020

COVID-19 Poll Results

- Conducted by CHS & Associates March 30-April 7
- Surveyed Kansas Chamber members regarding COVID impact and government response.
- Second survey conducted April 16-18.



Demographics



This information is from the Kansas Chamber file and was not asked of respondents.

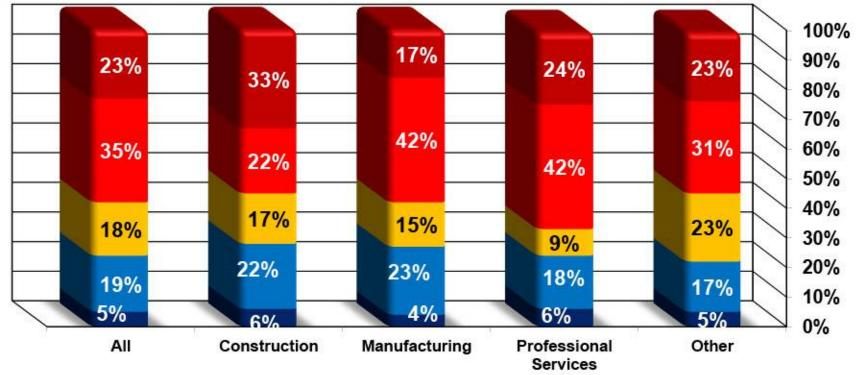


Full Time Employees * Percentages may not add to 100% due to refusals and / or rounding.

Effect of COVID-19 on Business?

5% Greatly Helped; 19% Somewhat Helped; 18% Had No Effect; 35% Somewhat Hurt; 23% Greatly Hurt

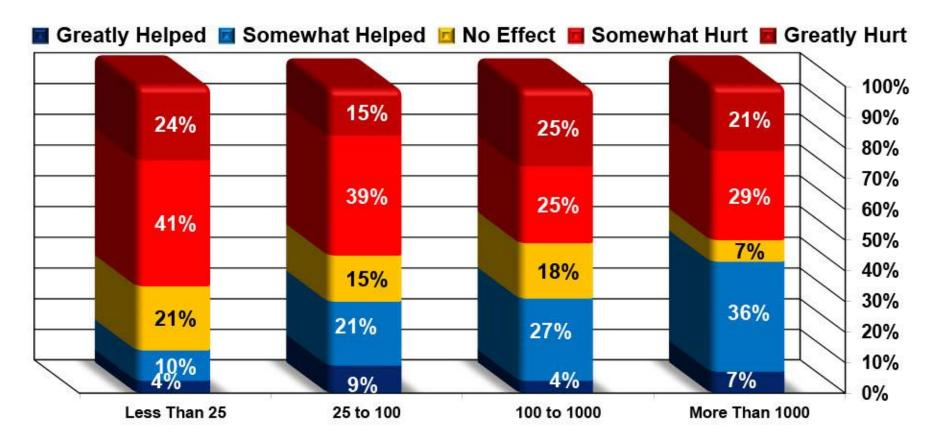
🖬 Greatly Helped 🔳 Somewhat Helped 🗾 No Effect 📕 Somewhat Hurt 📕 Greatly Hurt



58% of chamber members have seen their business hurt by Covid-19 and the government response. This increases to 66% among those in professional services. The open-ended question reveals that a significant number of those saying it has helped their business are referring to new government programs.



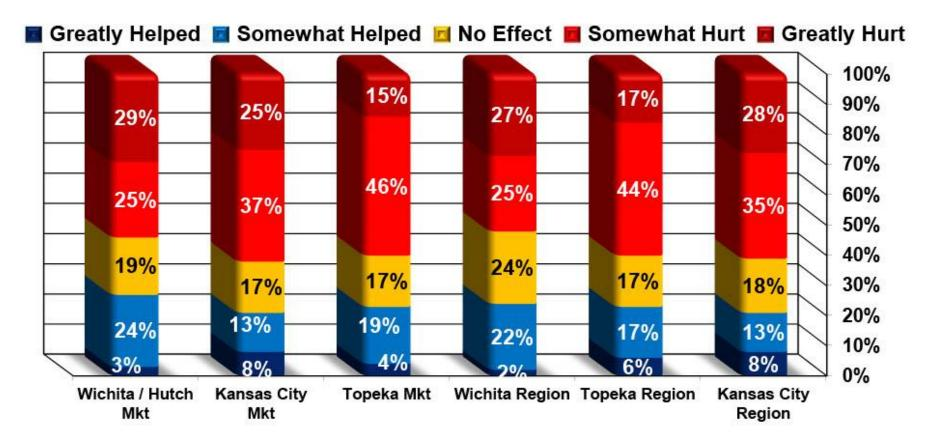
Effect of COVID-19 on Business?- By Employees



Those with fewer employees have been the most hurt – but the number reaches at least 50% even among the larger companies.



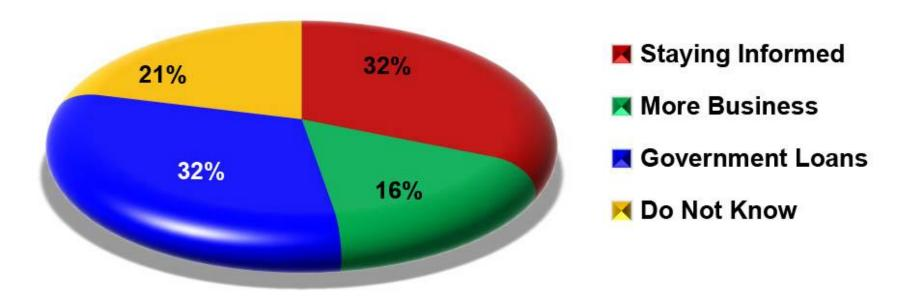
Effect of COVID-19 on Business?- By Region



Geographically, Sedgwick and the surrounding counties appear to be a little less affected than the rest of the state.



How Has COVID-19 Helped Business

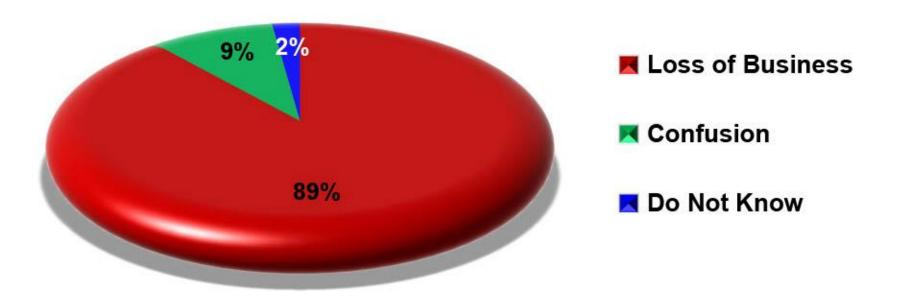


Only one in six of the 24% who say Covid-19 has helped their company indicate it has created more business for them. This would be only 4% of the entire universe. Two-thirds (or 16% of all businesses) say that having information or government loans has been a benefit.



* Percentages may not add to 100% due to refusals and / or rounding.

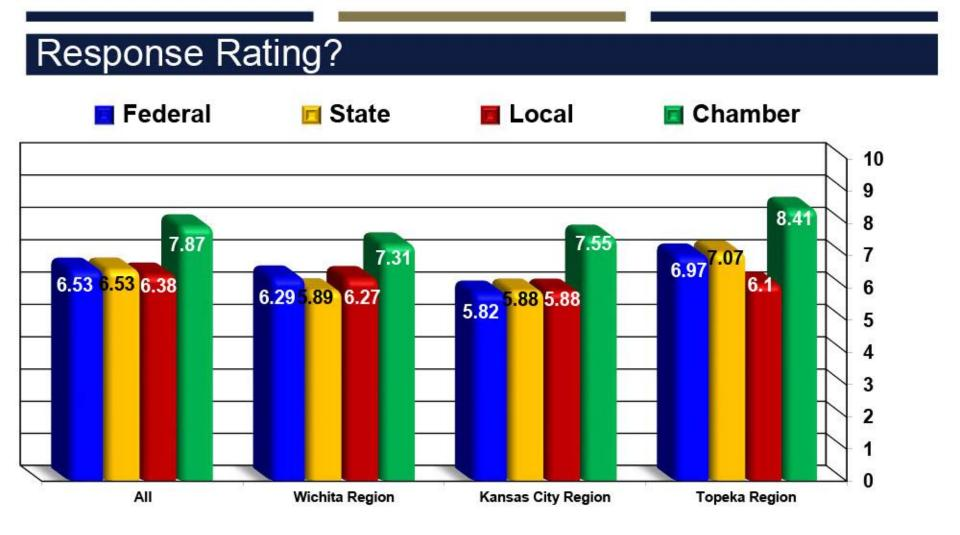
How Has COVID-19 Hurt Business



Among the 58% of businesses suffering due to Covid-19, the loss of business is the overwhelming reason. That being said, the 9% who mention confusion over items like the definition of "essential business" exceeds in raw numbers those who say they have been helped by increased business.

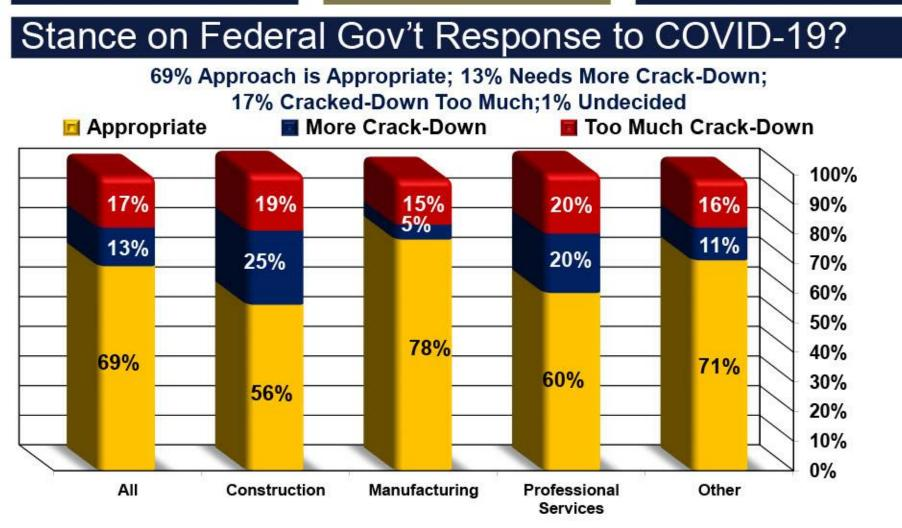


* Percentages may not add to 100% due to refusals and / or rounding.



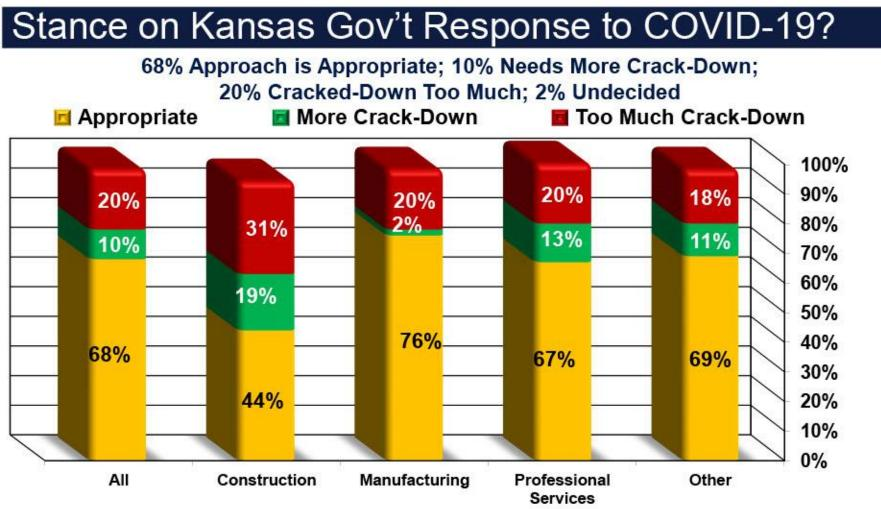
Of the entities tested, the response of the Kansas Chamber is rated the best. Those in KC are more critical of governments while those in Topeka are the most positive – especially when it comes to state government response.





Chamber members largely embrace the approach taken by the federal government to date. Almost equal numbers believe the response should be more restrictive (13%) as believe it should be less (17%). In manufacturing, three-times as many think there has been too many restrictions as too few, but still 78% are supportive of what has been done.

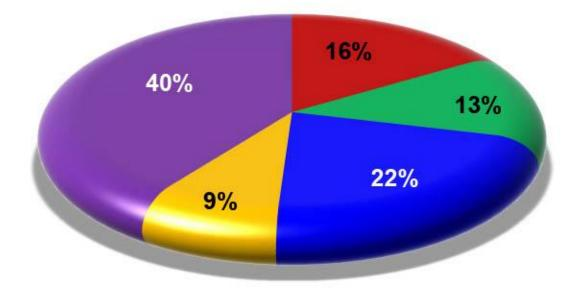




When it comes to Kansas government, while we still see the vast majority thinking the response has been appropriate, those who think it has gone too far double those who think it needs to go further. Almost a third of those in the construction sector say the state government has gone too far.



What Should Kansas Do to Help State Recover?



- Less Regulation
- More Regulation
- Fund Businesses
- Provide Information
- 💌 Do Not Know

Most are unable to respond to this question.



* Percentages may not add to 100% due to refusals and / or rounding.

COVID-19 Poll Results

Second survey conducted April 16-18, two weeks later

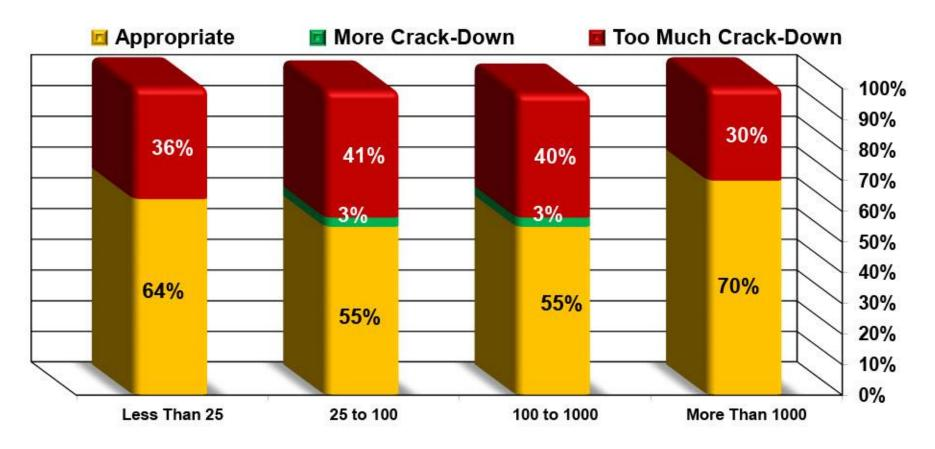


Stance on Kansas Gov't Response to COVID-19? 60% Approach is Appropriate; 1% Needs More Crack-Down; 38% Cracked-Down Too Much; 1% Undecided Appropriate More Crack-Down Too Much Crack-Down 100% 90% 20% 38% 36% 80% 38% 43% 10% 70% 0/ 1 0/ 60% 7% 50% 40% 68% 63% 60% 61% 30% 50% 20% 10% 0% All Study Completed Manufacturing Other Construction April 7

We see dramatic movement in the last 10 days. We no longer see a significant number of members wanting greater restrictions and those thinking things have gone too far has doubled.

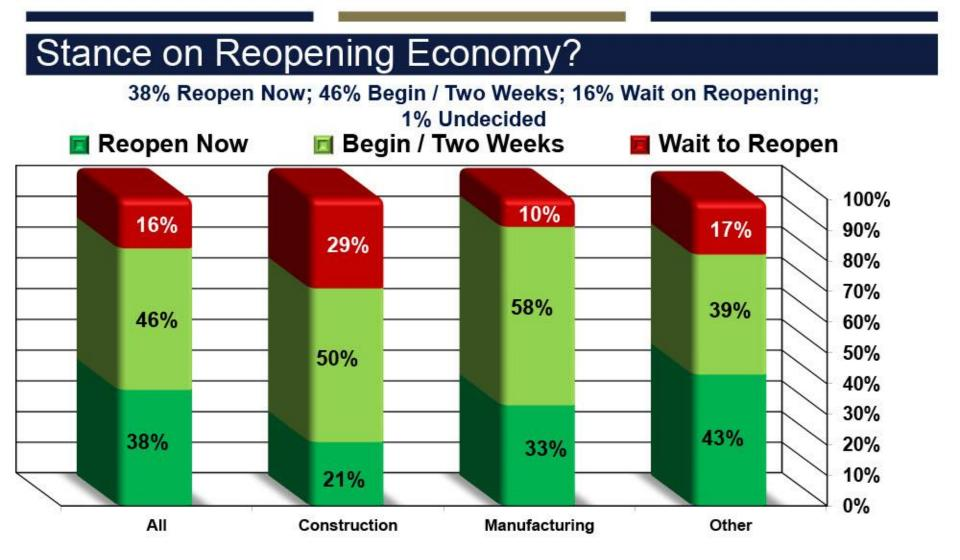


Kansas Gov't Response to COVID-19?- By Employees



The desire to rollback restrictions is strongest among those with between 25 and 1000 employees.



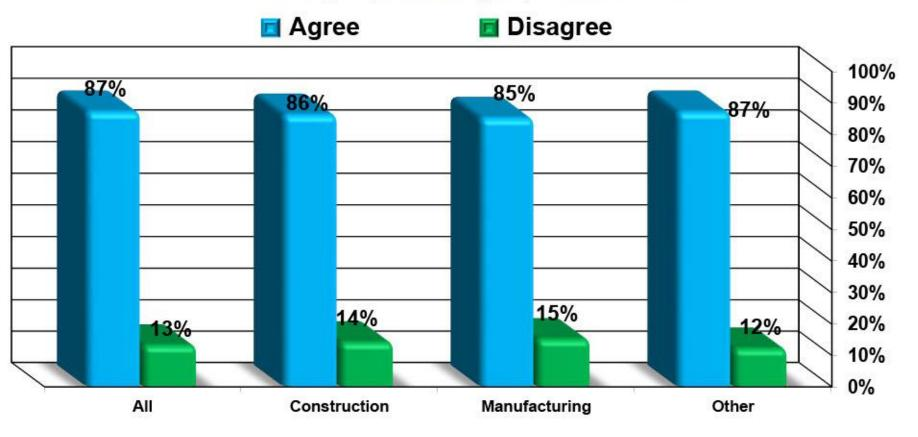


Fully 84% of chamber members think the business restrictions should start to be reduced either immediately (38%) or in the next two weeks (46%).



Not All of Kansas Should Be Treated the Same?

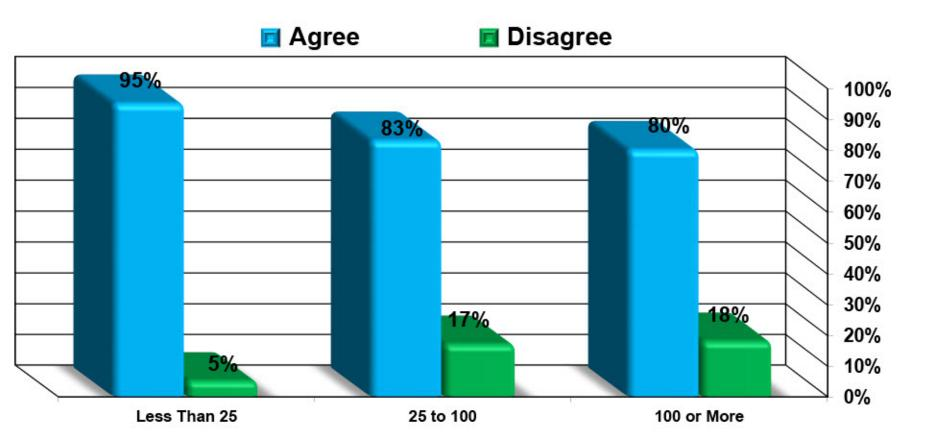
87% Agree; 13% Disagree; 1% Undecided



With near unanimity, chamber members believe that not all of Kansas should be treated the same when it comes to opening the economy.



Not All of Kansas Should Be Treated the Same?



Smaller companies are the most adamant that not all parts of the state should be treated the same.



Statewide Survey 500 Registered voters

- Conducted May 14-15, 2020
- 53% Republican
- 27% Democrat
- 20% Unaffiliated
- Registered voters, not Chamber members



Statewide Survey 500 Registered voters

- Thinking about your community, which is more concerning to you?
 - 40% The health risk related to the spread of the coronavirus
 - 54% The economic damages such as loss of employment, wages, and retirement planning related to the virus
 - 6% Undecided



Statewide Survey 500 Registered voters

Which of the following comes closest to your belief?

- 18% The state government should strictly mandate statewide rules to keep people inside their homes and shut down additional businesses in my community so we can stop the spread of the virus.
- 77% It is fine to loosen restrictions on businesses so people can get back to work and provide for their families as long as strict health and safety guidelines are met.
- 5% Undecided



COVID-19 Data Dashboard

- <u>https://www.kansaschamber.org/relief-recovery-</u> <u>dashboard/</u>
- We started tracking economic activity in response to COVID to help leaders understand the impact of the initial decision to shut down businesses.
- Data is broken out in three categories:
 - Consumer & Business Spending
 - Business Recovery
 - Employment & Income

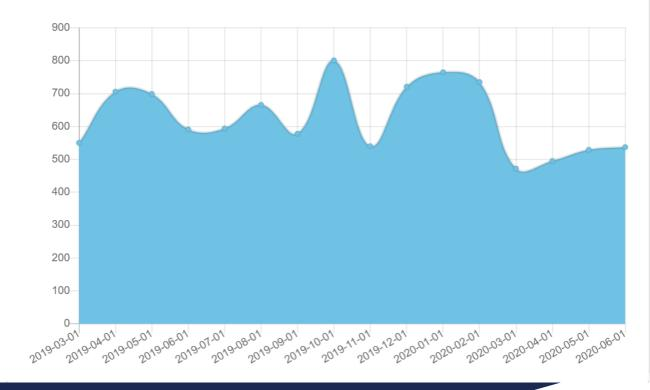
Consumer & Business Spending Building Permits



BUILDING PERMITS

Building Permit Trend Through June, 2020 (Source: FRED)

•





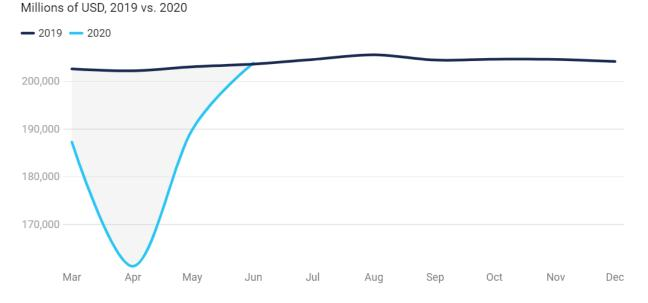
ବ୍ଷ

Consumer & Business Spending Retail & Food Service Sales



RETAIL & FOOD SERVICE SALES

Retail and Food Service Sales



Source: Emsi · Get the data · Created with Datawrapper

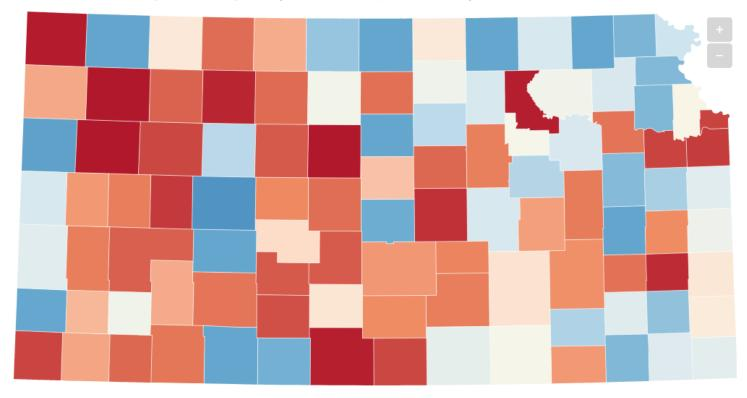


0

Consumer & Business Spending Retail & Food Service Sales

County Sales Tax Revenue, % Change 2019 vs. 2020

Blue is positive change; red is negative (Source: KS Dept of Revenue)



٩ م

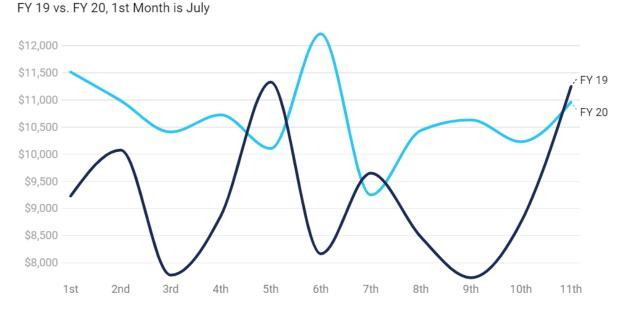
Get the data • Created with Datawrapper

Consumer & Business Spending Fuel & Sales taxes

G



Diesel Taxes (in thousands)



Source: KS Dept of Revenue · Get the data · Created with Datawrapper

KANSAS CHAMBER

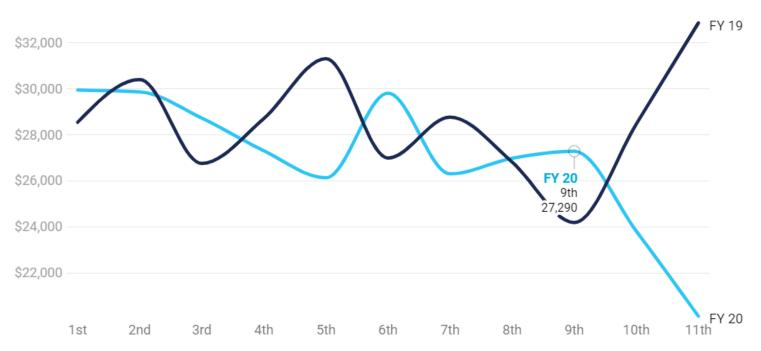
Consumer & Business Spending Fuel & Sales taxes

S

KANS/

FR

Gasoline and Gasohol Taxes (in thousands)



FY 19 vs. FY 20, 1st Month is July

Source: KS Dept of Revenue • Get the data • Created with Datawrapper

Consumer & Business Spending Hotels & Lodging



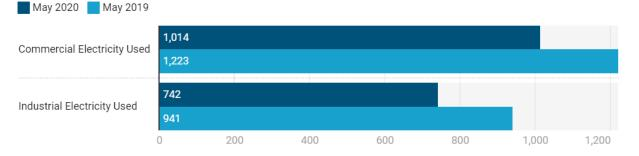


Consumer & Business Spending Electricity Use



Commerical & Industrial Electricity Use

Thousands of Megawatthours



Source: U.S. Energy Information Administration • Get the data • Created with Datawrapper



ବ୍ଷ

Consumer & Business Spending Seated Diners in Restaurants



- Kansas

2/18 2/28 3/8 3/17 3/27 4/5 4/14 4/24 5/3 5/12 5/22 6/1 6/9 6/18 6/28 7/7 7/16 7/26 8/4

ବ୍ତ

KANS/

Seated Diners - % Change 2019 to 2020

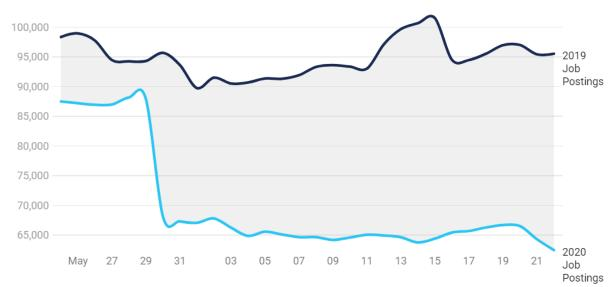
Source: OpenTable • Get the data • Created with Datawrapper

-100%

Business Recovery Job Postings



Job Posting Trend, 2019 vs. 2020 Unique job postings period comparison



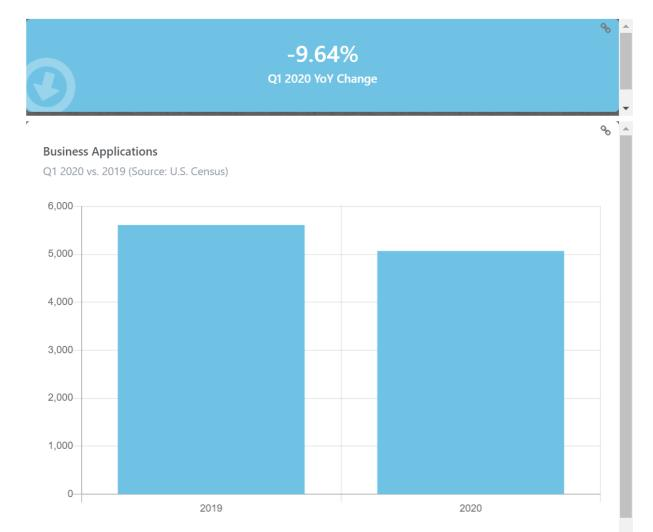
Source: Emsi · Get the data · Created with Datawrapper



ବ୍ଷ

Business Recovery Business Applications





Business Recovery Bankruptcies



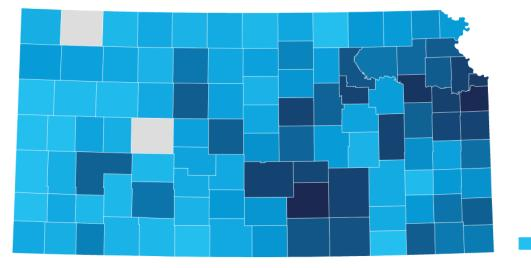


6,673 Bankruptcies for period ending March 31, 2020

ବ୍ଯ

Bankruptcies by County

Hover over county to see current numbers



Source: U.S. Courts · Get the data · Created with Datawrapper

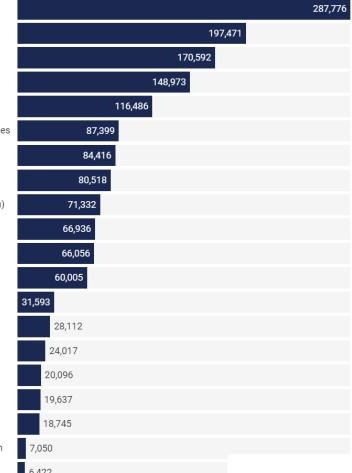


Business Recovery Employment by Sector



Employment by Sector

2-digit NAICS Industries Government Health Care and Social Assistance Manufacturing Retail Trade Accommodation and Food Services Professional, Scientific, and Technical Services Administrative and Support and Waste Management and Remediation Services Construction Other Services (except Public Administration) Finance and Insurance Transportation and Warehousing Wholesale Trade Agriculture, Forestry, Fishing and Hunting 31,593 Management of Companies and Enterprises **Educational Services** Arts, Entertainment, and Recreation Real Estate and Rental and Leasing 19,637 Information 18,745 Mining, Quarrying, and Oil and Gas Extraction 7,050 Utilities 6,422

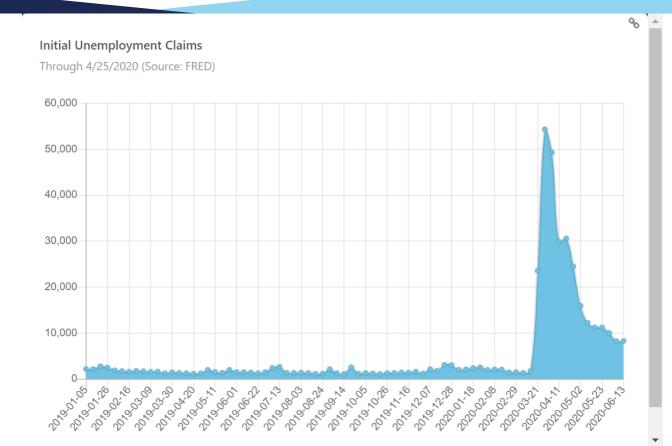


S

Source: U.S. Bureau of Labor Statistics • Get the data • Created with Datawrapper

Employment & Income Unemployment Claims





KANSAS CHAMBER