
Report date: 11.14.14



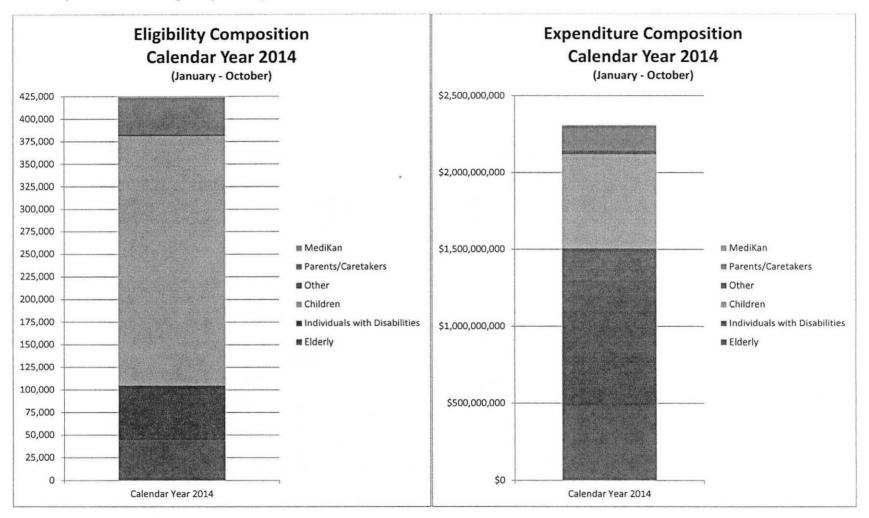
KDHE-DHCF



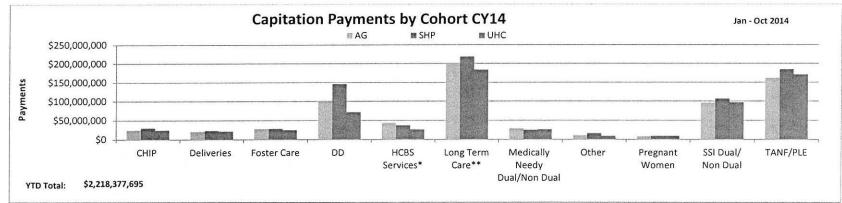
Robert G. Bethell Joint Committee on Home and Community Based Services and KanCare Oversight November 18, 2014 Attachment 18

18-2

Medicaid/CHIP Member Eligibility and Expenditure Information



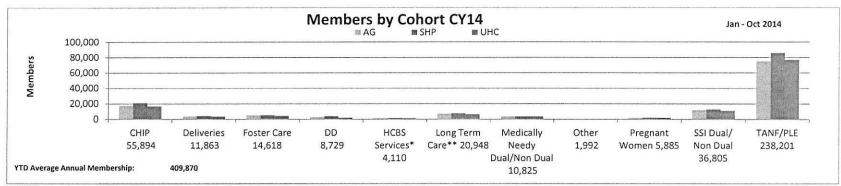
"Expenditure Composition" data is based on populations only. Non-claim expenditures are excluded as they are not population specific.



KanCare Executive Financial Summary CY14


*HCBS Services includes Autism, Severe Emotional Disturbance, Technology Assisted, and Traumatic Brain Injury

** Long Term Care includes Nursing Facilities, Money Follows the Person Frail Elderly and Physically Disabled, and the Physically Disabled and Frail Elderly Waivers



*HCBS Services includes Autism, Severe Emotional Disturbance, Technology Assisted, and Traumatic Brain Injury

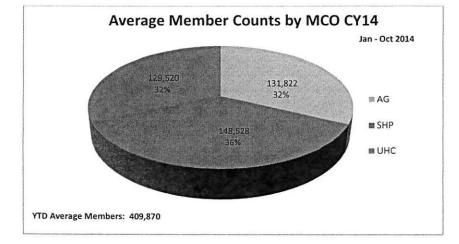
**Long Term Care includes Nursing Facilities, Money Follows the Person Frail Elderly and Physically Disabled, and the Physically Disabled and Frail Elderly Waivers



Provi	dan	Mat		1.	
Provi	aer	net	woi	к –	

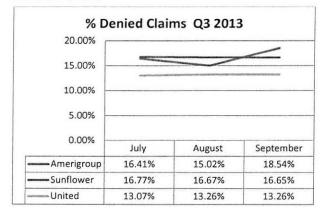
KanCare MCO	# of Unique Providers as of 12/31/13	# of Unique Providers as of 3/31/14	# of Unique Providers as of 6/30/14	# of Unique Providers as of 9/30/14
Amerigroup	14,722	15,667	13,455	13,682
Sunflower	15,404	15,650	16,314	17,728
United	18,010	19,024	19,911	19,747

KanCare MCO	# of IDD Unique Providers HCBS / TCM			
	as of 5/20/14	as of 8/5/14		
Amerigroup	74%/ 89%	76%/ 92%		
Sunflower	81%/ 93%	82%/ 94%		
United	73%/ 79%	73%/ 83%		



.1

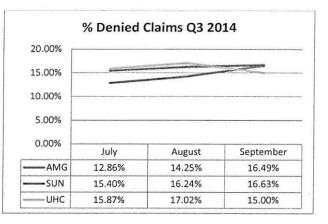
Denied Claims -



2014 Denied Claims – Total Year to Date by MCO

Amerigroup – January Through September 2014

Service Type	Total claim count - YTD cumulative	# claims denied – YTD cumulative	% claims denied – YTD cumulative
Hospital Inpatient	36,012	6,926	19.20%
Hospital Outpatient	286,233	44,218	15.61%
Pharmacy	1,319,535	282,672	21.42%
Dental	101,966	10,434	10.23%
Vision	72,367	16,101	22.25%
NEMT	139,012	338	0.24%
Medical (Physical health not otherwise specified)	1,453,266	183,081	12.64%
Nursing Facilities	85,935	10,429	12.10%
HCBS	126,085	9,066	7.25%
BH	495,989	49,951	10.06%
Total	4,116,400	613,216	14.90%



Sunflower – January Through September 2014				
Service Type	Total claim count - YTD cumulative	# claims denied – YTD cumulative	% claims denied – YTD cumulative	
Hospital Inpatient	24,524	5,548	22.62%	
Hospital Outpatient	235,169	31,972	13.60%	
Pharmacy	2,165,781	500,099	23.09%	
Dental	14,806	751	5.07%	
Vision	70,659	9,218	13.05%	
NEMT	100,958	429	0.42%	
Medical (Physical health not otherwise specified)	1,286,200	183,911	14.30%	
Nursing Facilities	91,639	8,707	9.50%	
HCBS	309,135	11,614	3.76%	
BH	540,320	33,039	6.11%	
Total	4,839,191	785,288	16.23%	

United – January Through September 2014				
Service Type	Total claim count - YTD cumulative	# claims denied – YTD cumulative	% claims denied – YTD cumulative	
Hospital Inpatient	22,632	4,664	20.60%	
Hospital Outpatient	218,319	34,301	15.71%	
Pharmacy	1,304,969	304,398	23.33%	
Dental	101,395	10,247	10.11%	
Vision	53,510	7,192	13.44%	
NEMT	74,929	11,468	15.31%	
Medical (Physical health not otherwise specified)	1,321,925	165,838	12.55%	
Nursing Facilities	75,829	6,319	8.33%	
HCBS	240,952	14,591	6.05%	
BH	221,589	19,254	8.68%	
Total	3,636,049	578,272	15.90%	

Amerigroup	Members YTD	Total Units YTD	Total Value YTD	Sunflower	Members YTD	Total Units YTD	Total Value YTD	United	Members YTD	Total Units YTD	Total Value YTD
Adult Dental Care	1463	2,715	\$311,499	CentAccount debit card	37,613	38,174	\$763,480	Additional Vision Services	7,103	8,261	\$402,546
Member Incentive Program	4539	8,222	\$197,035	Dental visits for adults	5,597	16,254	\$308,991	Join for Me - Pediatric Obesity Classes	35	35	\$87,500
Mail Order OTC	6510	6,660	\$109,951	Smoking cessation program	406	406	\$97,440	Adult Dental Services	1,354	1,354	\$72,772
Healthy Families Program	73	73	\$56,250	Start Smart (mothers/children)	3,023	3,023	\$85,097	Annual Wellness Reminders	89,258	89,258	\$56,233
Pest Control	205	205	\$26,695	Disease and Healthy Living Coaching	24,484	24,467	\$63,861	Baby Blocks Program and Rewards	761	761	\$45,203
Smoking Cessation Program	109	206	\$22,251	Lodging for specialty and inpatient care	81	577	\$46,737	Peer Bridgers Program	173	173	\$42,336
Hypoallergenic Bedding	104	103	\$10,129	SafeLink*/ Connections Plus cell phones	229	229	\$10,953	Sesame Street - Food For Thought	976	976	\$34,160
Weight Watcher Vouchers	117	159	\$5,864	In-home caregiver support/ additional respite	23	2,008	\$6,524	Weight Watchers - Free Classes	261	261	\$31,059
Entertainment Book Coupons	25	26	\$14	Community Programs for Healthy Children:	402	402	\$6,030	Membership to Youth Organizations	560	560	\$28,000
Safelink Phone Service	3,329	3,331	\$0	Meals for specialty and inpatient care	21	111	\$2,775	Infant Care Book for Pregnant Women	923	923	\$11,999
	and the second			Hospital companion	6	699	\$2,272	Mental Health First Aid Program	113	113	\$10,795
								KAN Be Healthy Screening Age 3 to 19 - Debit Card Reward	677	677	\$6,770
								KAN Be Healthy Screening Age Birth to 30 months - Debit Card Reward	353	539	\$5,390
								Additional Podiatry Visits	41	44	\$4,286
							and the second second	Asthma Bedding	76	76	\$3,952
								New Member Dental Exam - Debit Card Reward	274	274	\$2,740
				entre and the second state of the second states		外原期的投资	的机器中的伸展	Coverage for Sports/School Physicals	37	37	\$2,398
								New Member Vision Exam - Debit Card Reward	202	202	\$2,020
							10/46/07	Join for Me - Reward for Completion of Program	35	35	\$1,750
								Weight Watchers Reward - Reward for Completing Classes	22	22	\$1,100
	的现在分词 化						中是一般的新闻的现在	Adult Biometric Screening - Debit Card Reward	66	66	\$990
								A is for Asthma	1,022	1,022	\$511
			的结果的					Annual Vision Exam for Person with Diabetes - Debit Card Reward	9	9	\$180
								Annual Monitoring for Persistent Medications - Debit Card Reward	11	11	\$110
					- Allen and the state	Televinie in	and the second	Annual A1C Exam - Debit Card Reward	9	9	\$90
								Follow-Up After Behavioral Health Hospitalization - Debit Card Reward	1	1	\$25
2014 YTD GRAND TOTAL	16,474	21,700	\$739,688	GRAND TOTAL	65,642	86,350	\$1,394,161	GRAND TOTAL	104,352	105,699	\$854,915

Value Added Services (Value Added Services Used By KanCare Members - January-September 2014)

Summary of In Lieu Of Services Used By KanCare Members (January-September 2014)

Amerigroup	Members	Value of Services Avoided	Sunflower	Members	Value of Services Avoided	United	Members	Value of Services Avoided
Additional Medicaid covered services, beyond existing limitations, including personal care services, sleep cycle support, home modifications, equipment and assisted services in lieu of members needing to be admitted to an acute care hospital or nursing facility	20	\$ 307,927	Additional personal care services, beyond existing waiver limitations in lieu of members needing to be admitted to a nursing facility	1,487	\$1,487,000	Additional personal care services, personal care services, beyond existing waiver limitation, sleep cycle support, and telehealth in lieu of members needing to be admitted to a nursing facility	3,389	\$ 382,415.80
Non-Covered services including private nurse, telehealth, equipment and sleep cycle support in lieu of members needing to access ICU, acute hospital, or nursing facility services	36	\$471,297	Non-Covered services covering a wide range of equipment, orthotics, testing, physician services and outpatient surgery in lieu of members needing to access acute hospital, home health, or more intensive physical or behavioral health services	19	\$359,920	Non-Covered services Sleep studies, testing, and home health in lieu of members needing to access to acute hospital, or nursing facility services	45	\$ 11,775
Totals	56	\$779,224.00	Totals	1,506	\$1,846,920.00	Totals	3,434	\$394,190.80

Member Grievances & Appeals Q3-2104

	Grievances	Appeals	State Fair Hearings
Number of grievances/appeals reviewed:	193	21	
Number of grievances/appeals resolved:	198	21	
Number of grievances/appeals considered invalid:	2	0	
Average Days to complete each grievance/appeal:	8	13	
Total number of State Fair Hearings requested:			99
Number of upheld decisions at State Fair Hearing Level:	Sectors:		4
Number of overturned decisions at State Fair Hearing Level:			0
Number of health plan appeals reversed in the member's favor:		9	4
Number of health plan appeals reversed in the provider's favor:			95
Number of State Fair Hearings withdrawn:			4
Number of dismissals:			1
Number of default dismissals:			3
Number of Other dispositions:	and the second sec		0
In health plan level appeals wher favor, what were the most commo Medical Necessity Met In State Fair Hearing cases where favor, what were the most commo	on reasons? the decision was		
None			
List the top 5 reasons that were m grievances/appeals:	ost commonly t	he subject of	
1 Availability			
2 Quality of Care			
3 Billing and Financial issues		(1999) - 1993) - 1993) 1993 - 1993 1994 - 1995 1995 1997 1997 1997 1997 1997 1997	
4 Attitude/Service of Staff	a and a second		
5 Timeliness / Other			

	Grievances	Appeals	State Fair Hearings
Number of grievances/appeals reviewed:	213	143	
Number of grievances/appeals resolved:	213	143	
Number of grievances/appeals considered invalid:	0	0	
Average Days to complete each grievance/appeal:	7	7	
Total number of State Fair Hearings requested:			49
Number of upheld decisions at State Fair Hearing Level:		1888年1	11
Number of overturned decisions at State Fair Hearing Level:			0
Number of health plan appeals reversed in the member's favor:		56	0
Number of health plan appeals reversed in the provider's favor:			0
Number of State Fair Hearings withdrawn:			3
Number of dismissals:			34
Number of default dismissals:			1
Number of Other dispositions:			0
In health plan level appeals where the favor, what were the most common Medical necessity established In State Fair Hearing cases where the favor, what were the most common There weren't any overturned State F	reasons? decision was o reasons?	overturned ir	the member's
List the top 5 reasons that were most grievances/appeals:			
Availability /Prior or Post Authorizatio	n		
Attitude/Service of staff/HCBS			
Timeliness /Criteria Not Met - Inpatie Other(Must provide description in nar Reports)/Pharmacy	and the second sec	of Summary	
Billing and Financial issues/Criteria No Durable Medical Equipment	ot Met -		

United-Member			
	Grievances	Appeals	State Fair Hearings
Number of grievances/appeals reviewed:	287	32	
Number of grievances/appeals resolved:	287	32	
Number of grievances/appeals considered invalid:	0	0	
Average Days to complete each grievance/appeal:	6	10	
Total number of State Fair Hearings requested:			27
Number of upheld decisions at State Fair Hearing Level:			2
Number of overturned decisions at State Fair Hearing Level:			0
Number of health plan appeals reversed in the member's favor:		10	5
Number of health plan appeals reversed in the provider's favor:			13
Number of State Fair Hearings withdrawn:			4
Number of dismissals:			11
Number of default dismissals:		and the second	1
Number of Other dispositions:			1
In health plan level appeals when member's favor, what were the n			d in the
Medical necessity met			
In State Fair Hearing cases where member's favor, what were the n			ed in the
All of the SFHs overturned in mem reasons (e.g. policy exceptions, in change in condition).		a a complete contract	
List the top 5 reasons that were n grievances/appeals:	nost commonl ^ı	y the subject	of
1 Billing and Financial issues		Her out in the second second	ang da di Stato da da da
2 Timeliness			
3 Attitude/Service of Staff			

5 Pharmacy

18-81