Our Progress Toward NCI Designation

Roy A. Jensen, MD
Director, The University of Kansas Cancer Center
January 25, 2012

THE UNIVERSITY OF KANSAS

CANCER CENTER

The University of Kansas Cancer Center

Catchment area:

- 105 KS counties
- 59 MO counties
- 26,000 people diagnosed with cancer
- 10,700 cancer deaths



NCI Designation Differentiators

Drug Discovery,
Delivery &
Development

Institute for Advancing Medical Innovation

Clinical Trials Office Community-based Approach



Prevention & Control Research

Rural Primary
Care
Outreach

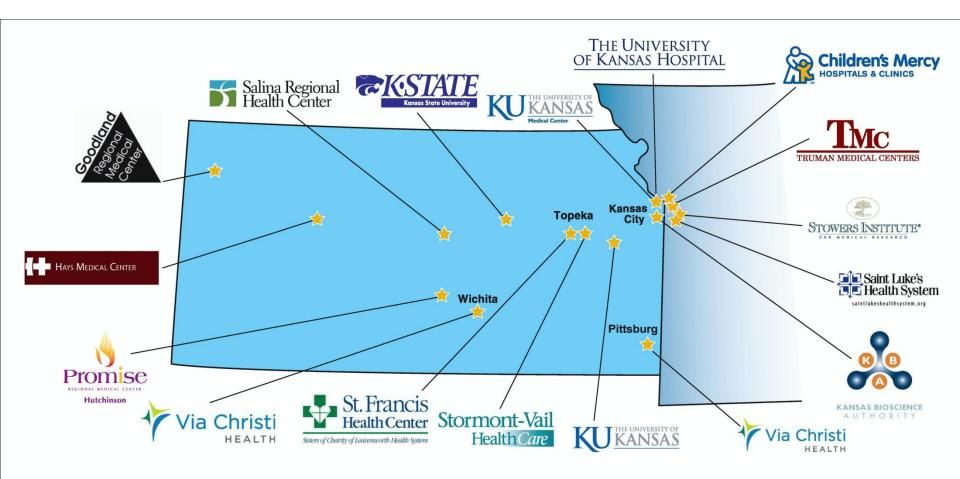
Breast Cancer Prevention & Survivorship Centers

Results


More advanced cancer prevention, early detection, treatment, and survivorship



Midwest Cancer Alliance (MCA) Partners



Cancer Center Programs



Yvonne Wan, PhD





Linheng Li, PhD



Ed Ellerbeck, MD, MPH

Cancer Control & Population Health



Kim Engelman, PhD

Cancer Center Programs

Cancer Prevention



Carol Fabian, MD



Scott Weir, PharmD, PhD

Drug Discovery,
Delivery &
Experimental
Therapeutics



Kapil Bhalla, MD

2010-2011 Leadership Recruits


- Kapil Bhalla, MD, FACP
 - Deputy Director, Cancer Center
- Andrew Godwin, PhD
 - Associate Director, Translational Research
- Shrikant Anant, PhD
 - Associate Director, Cancer Prevention and Control
- Danny Welch, PhD
 - Associate Director, Basic Science
- Raymond Perez, MD
 - Medical Director, KU Clinical Research Center











Major Accomplishments



The Learning **Collaborative**

THE UNIVERSITY OF KANSAS CANCER CENTER







U54 P20



CTSA Clinical & Translational Science Awards®

Kansas Masonic Cancer Research Institute

- 170,000 sq ft
- Built 2010-12
- Allowed consolidation
- Program alignment
- 37 KUCC Investigators
- KBA Scholars/Stars
- Funding: Kansas Bioscience Authority & KU
- \$52.8 Million



KU Clinical Research Center

- State-of-the-Art Phase I Unit
- Opened Jan. 2012
- 82,400 sq ft
- Funded by JCERT
 1/8 cent sales tax
 (\$5M/yr)
- Building donated by Hall Family Foundation
- 1.0 mile from Bloch Pavilion



Stowers Institute for Medical Research

- 880,000 sq ft
- \$300 Million Facility
- 10 of 21 are KUCC members with faculty appointments at KUMC
- \$2 Billion
 Endowment



Therapeutic Trials: Type and Enrollment (2011)

Therapeutic Intervention Trials	# of Trials	# of Patients
Cooperative Group	66	124
Investigator-Initiated	21	183
Industry-Sponsored	35	68
Externally Peer Reviewed	1	1
Total	123	376

Totals include KU and network sites' accrual

Major Expansion of Clinical Cancer Base

- Kansas City Cancer Center
 - US Oncology affiliate
 - 22 oncologists, 7 radiation oncologists all will be faculty
 - In 2011 7,851 new cancer patients
- Current research staff is being integrated into Cancer Center Clinical Trials Office
- Formed working group around trial portfolio reconciliation
- Model after Lombardi Cancer Center/MedStar Oncology Research Network





Institutional & Regional Commitment







Partners in Bioscience Growth

\$53 million



\$107 million



\$5 million/year



\$2 million/year

Future Plans

- KBA Personalized Medicine Initiative
- CCPH bullet comprehensiveness
- Develop organ based programs
- Integration and Interactiveness of Cancer Biology Program



NCI Economic Impact

- Extramural cancer funding has grown to \$54 million, a
 225% increase within the last four years
- \$79.6 million in start up recruitment packages since 2006 \$15 million paid out through FY2011
- 1,123 jobs created from 2006-2010
 - 352 KU jobs
 - 771 other regional jobs
- 893 new jobs projected for 2011-2015
 - 280 KU jobs
 - 613 other regional jobs

NCI Economic Impact

- Total regional impact: \$453.4 million
 - \$271.1 million KU direct economic impact
 - \$182.3 million regional economic impact
- Total projected impact: \$932.6 million
 - \$562 million KU direct economic impact
 - \$370.6 million regional economic impact

References: Using business activity multiplier for state of Kansas of 2.06 per \$1 in NIH awards per report: *In Your Own Backyard: How NIH Funding Helps Your State's Economy*. A report by Families USA's Global Health Initiative, June 2008; Using employment multiplier of 3.19 for each Kansas biotech job per report: *Battelle/BIO State Bioscience Initiatives*, Battelle Technology Partnership, May 2010

CCSG Timeline

November, 2010

December, 2010

January, 2011

February, 2011

March, 2011

April, 2011

July, 2011

September, 2011

March, 2011

February 22, 2012

Mid-2012

First draft due/internal review

External review

Gather calendar year data

EAB draft due

External Advisory Board

NCI visit

Final draft due

Submission

External Advisory Board

NCI site visit

Announcement made